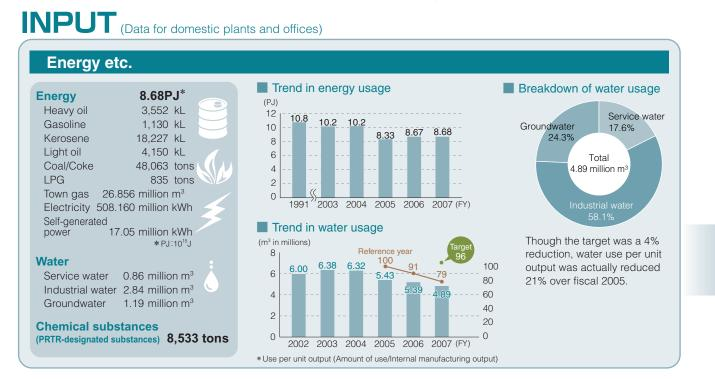
KUBOTA Group Business Activities and Environmental Loads

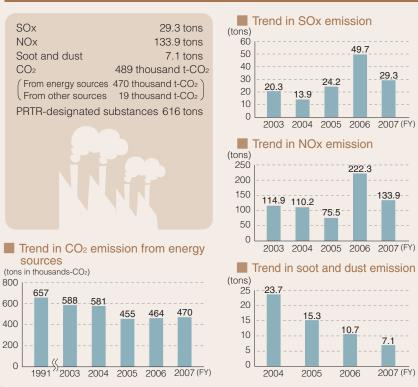
The environmental loads incurred during the processes of production in the Farm & Industrial Machinery Consolidated Division, and Water, Environment & Infrastructure Consolidated Division, etc. are as follows.

The KUBOTA Group is working to clarify the amounts of items used in manufacturing processes (INPUT), such as raw materials and electric power, water, and fuels, and the volumes of emission and discharge (OUTPUT) delivered to the environment, such as carbon dioxide (CO2) and waste, and we are totally committed to reducing the environmental burden we generate.



OUTPUT (Data for domestic plants and offices)

Release into the atmosphere



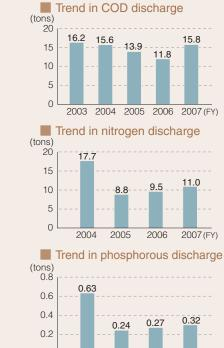
Release into water systems

Public water area	
Water discharge	4.52 million m ³
COD	15.8 tons
Nitrogen	11.0 tons
Phosphorus	0.32 tons
PRTR-designated sub	ostances 151 kg

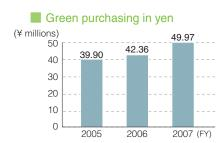
Sewage

Wastewater discharge 0.85 million m³ PRTR-designated substances 25 kg

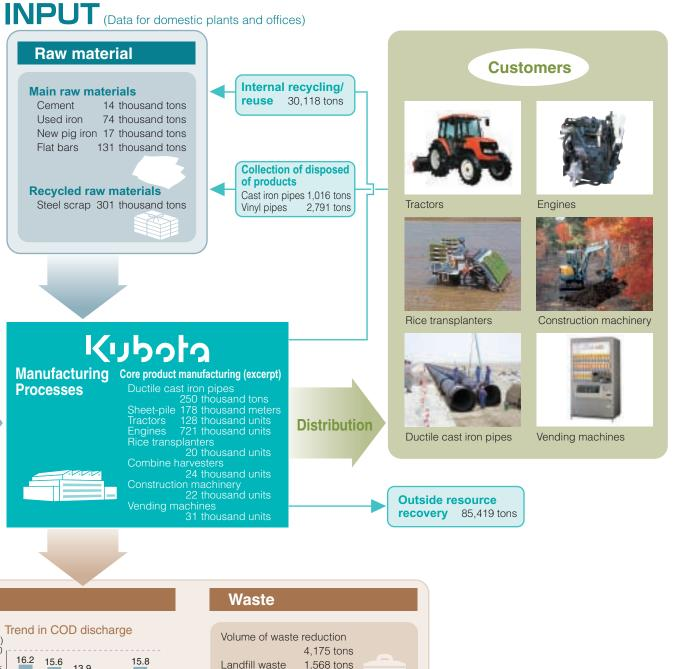




Landfill waste



2004 2005 2006 2007 (FY) * Plants subject to total pollutant load regulation: Hanshin (Mukogawa), Keiyo (Funabashi), Keiyo (Ichikawa), Hirakata, and Sakai Rinkai



Green purchasing (Data for business sites in Japan)

Purchases of office supplies using our Internet purchasing system amounted to ¥49.97 million or 93.6% of all purchases. Though green purchasing was up 0.4% over the previous, it fell short of the 95% target.

Green purchasing ratio

